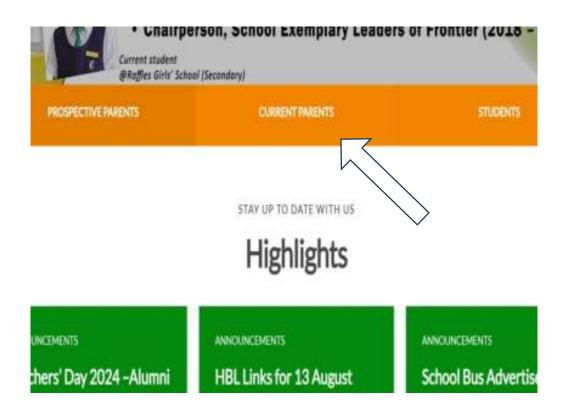




Mr Chan Chok Seng Year Head P1 & P2 Frontier Primary School

Today's Presentation Slides







2025 P1 Orientation

- Welcome
- Principal's Sharing
- Video Presentation
- Parent Partnership Community
- Dadsforlife@FPS
- P1 Transition Programme 2025
- Administrative Matters
- Question & Answer







Mrs Tonnine Chua, Principal Frontier Primary School & MK @ Frontier

Preparing for Primary 1







P1 Transition Programme













Programme for Active Learning (PAL)



















ALP: F.A.C.E.









LLP: D.A.N.C.E.Front







Frontopia









iMaker Lab









Frontier Learning Yacht (F.L.Y Room)





Eco-wonders





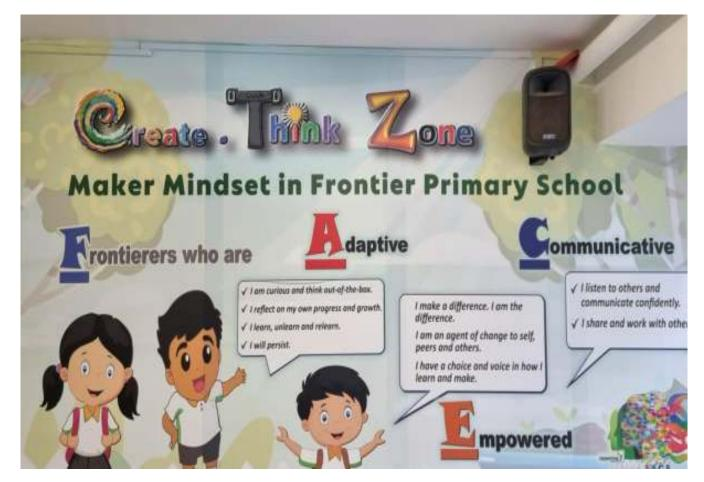
FRONTIE

Confident Thinkers • Adaptable Individuals • Passionate Leaders

Make a Difference • Be The Difference

Official (Closed) \ Non-Sensitive

Create.Think Zone











Frontier Footprints









What can my child expect in Primary 1

- Big change from kindergarten to primary 1
- New environment: big school building, many classrooms, canteen, toilets and special rooms
- Longer school hours (eg. 7.20am- 1.30pm)
- Different routine, learning subjects at a higher level
- Different approaches to learning (investigative, experimental, roleplay, show and tell, think and write, small group/pair discussions, bitesized assessments)
- Focus is on building strong foundation in literacy and numeracy, developing confidence and communication skills



What can my child expect in Primary 1

- Programme for Active Learning (PAL), Daily Silent Reading, ALP, LLP and CCA
- Exposure to non-academic experiences, discover skills, forge friendships and build ruggedness
- Lessons to help child learn and see value in what they are doing, appreciate life and grow as wholesome persons



Roles of Parents

- Importance of home-school partnerships
- School supports parents in parenting and developing the child
- Parents need to be present, be involved in child's education; when child sees you learning, he will be interested in his learning too
- Importance of reading: child to develop love for reading, parents to read and read regularly to/with your child
- Parents to role model good and proper behaviour



Prepare your child for P1

- Excite child with new school and experiences; do not frighten him with remarks like "teacher will punish you" or "your friends will laugh at you"
- Talk to child about new routines eg. Longer school hours, different learning styles instead of playing all the time
- Help child understand new expectations eg.
- 1. Being punctual for school
- 2. Keeping quiet during silent reading
- 3. Keeping quiet when teacher is talking
- 4. Packing own bag and completing homework daily



Preparing your child for P1

- **Enable** your child by teaching him/her about managing money and concept of buying food eg. Coins and dollar notes
- Ensure that child is toilet-trained
- Child should know how to change in and out of school attire, tie shoe laces etc
- Make sure that child's belongings are labelled with his name; teach him to be responsible for his things, may buy hook to be attached to wallet and pocket; bags with wheels are not allowed
- If child takes late morning naps, important to ease him out of such naps



Supporting your child for P1

- **Empower** your child by developing a routine for school and homework
- Teach child to be self-disciplined
- Share with child on how to get along with others
- Parents to understand that child may need adjustment period (eg. losing things, not able to get along with others, not coping with school work, trip and fall) and not be too upset
- Continue to support and coach him, communicating with teachers and support staff, do not be impatient and expect quick results, help your child to share with you honestly
- Continue believing in child and let him enjoy his school experiences



Working with Frontier to support your child in P1

- **Entrust** your child with us: Adopt a POSITIVE mindset about the school and its teachers
- Allow teachers some response time and respect teachers' offwork hours
- Have faith that your child's teacher tries to ensure your child's welfare always
- Together we work to nurture and look after our children



Parent's Involvement in P1 Transition

- 1) Talk and ask them daily about the "happenings" in school.
- Ask "what happened?" and "how can you do it better?" rather than "who pushed you?" and "who bullied you?".

- 2) Support and work closely with the school.
- Be polite when giving feedback or making request with teacher
- Be courteous and patient when you call up school or Form Teacher
- Remember you are your child's mirror



Thank You



Parent Partnership Community (PPC)









Who are we?

The PPC serves in multiple roles to support the school's efforts to educate and care for our students and it was built to be a strong parental collaboration between the School, Parents and Students.



What do we do?

Partner with/Supporting Frontier Primary School

- Math Learning Corner
- English Corner
- StoryTime@Frontopia
- Sports/Games Day
- PAM Splash
- Play@Recess
- Red Cross Bazaar Sale
- NAPFA Test P4 & P6
- Learning Journeys
- School celebrations/decorations CNY, Teachers' Day, Children's Day
- And others.....

Organised Parent Partnership Community activities

- CNY Fund Raising for PPC
- Annual General Meeting (AGM)
- P6 Motivation Pack
- Teachers' Day Breakfast
- Children's Day Game Booths



Chinese New Year Fund Raising



AGM







FRONTIER

During Recess – Exploring English





P6 Motivation Pack

Our Motivational Pack, Just for YOU....

- Transparent Pencil Case
- 28 Pencils
- Math Formula Card
- Exam Grader Eraser
- Ruler
- Destress Toy







Behind the SCENES... Our wonderful Team...











Wishes from Parents

Dear P6-ers. The clock is ticking but your attention and focus is not stopping. All the best for the last dash! Pak Lin (Parent of Kingston Wong, 6LG2)

Dear P6 Frontierers, The teachers and you have prepared for this coming moment. PSLE can be challenging but it is also an opportunity to show what you've learned. When things get tough, stay positive, believe in yourself, stay boused and keep pushing forward. Every challenge is a step closer to your god. You've got this livining you all the best as success to within your reach! Good acid. © Chemi Kai Wisel (Parent of Jayrius Chem. 6LOS)

Dearest Ris & Fellow Friends, Many of you were friends since you were 5, some were from same kindergarter and some later when you were in lower primary. Look how far you all have come *Just few more weeks left and we are all so proud of all of you. Remember if you can dream it, you can do it. You't Never Walk Alone, Love Rio Parents, ULDI*

Our dearest PG Frontierers and parents! You've made it this fat, and that's something to be proud of. Seleve in yourself. Remember all the hard work and effort you've put in. It's time to shine! These exams are not just about grades, but about gravits. Show yourself what you've capable of. Stay housest stay calm, and trust your preparation. You are strong, capable, and ready for this! Go out there and give it you best shot. Make yourself and your ones proud. Remember, it's okay to make mistakes - they're an opportunity to learn and grow. What matters most is that you try your best and never give up. You got time, PG Go crush those examp! Warm Regards, Raichel hig (Parent of Previon Lan. 64,01)

FRONTIER

Teachers' Day





FRONTIER

Children's Day







Some frequent questions about joining PPC

Benefits of joining the PPC:

- •Stay informed about school events, programs, and activities.
- •Build a network with other parents and share experiences and tips.
- •Contribute positively to the school community by participating in events and initiatives.
- •Enhance your child's experience by being actively involved in their educational journey.

No membership fees

No fixed commitment

No special skills needed

WhatsApp

No meetings

Only both parents/guardians can join. Membership subject to school's approval.

Only PPC members allowed for events/activities. No replacements.

Event/activity locations only.



Who am I?

Kai Weei – 1990/1991



Parents were busy working.

Kai Weei – 2023



Joined PPC in 2019 (#1 entered P1).

Joined Exco from 2021.





Are we happy?



Confident Thinkers • Adaptable Individuals • Passionate Leaders Make a Difference • Be The Difference

Join Us!!!

https://frontierpri.moe.edu.sg/parent-partnership/

We welcome you!

FROM ALL OF US AT FPS PPC





Email us for enquiries: fpsppcexco@gmail.com or scan QR code below



Confident Thinkers • Adaptable Individuals • Passionate Leaders

Make a Difference • Be The Difference





Singapore's National Fathers Movement

Initiated by Centre for Fathering (Non-Profit) Since 2009





Research has shown a positive correlation between father's involvement in the child's life and the child's growth in their value system and academic attainment.









To inspire, mobilise and involve fathers to **become good influences** in their children's lives



To empower more fathers to be better role models and an enduring inspiration to their children.



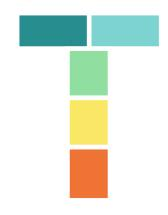
Mobilise our Fathers to A.C.T.







Commit to be good fathers and role models to their children



Spend **Time**, acquire
Tools and bring
Transformation to lives



Our Goals



Create a **network of Fathers** to share and grow in their fatherhood journey.

Provide platforms for Father and Child Bonding.



DadsForLife FPS

















2025 Events (Tentative)



JAN	Back to School with Dad
MAR	Breakfast with Dad Workshop
MAY	Community Activity (VIA / Coastal Cleanup)
SEP	Adventure with Dad
NOV	Amazing Race



Sign Up to Be Notified of Our Events!









Getting In Touch





bit.ly/dfl-fps



DadsForLifeFPS@gmail.com



Today's Sharing

1. P1 Transition Programme

2. P1 Day to Day Routines



P1 Transition Programme

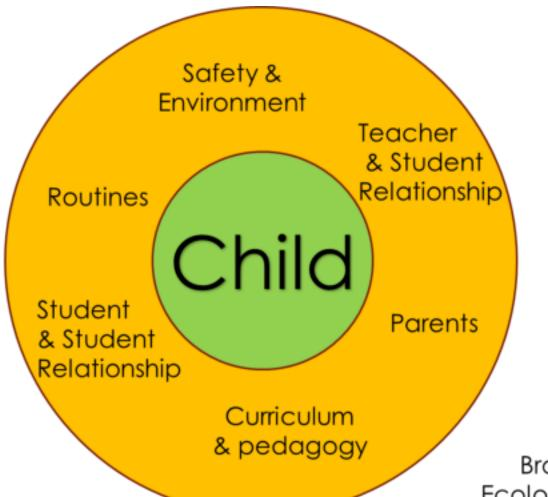
The P1 Transition Programme aims to provide a smoother transition for our P1 students from pre-school to primary school.

- equip our students with the knowledge, skills and dispositions
- enable the P1 students to gain confidence and build a strong foundation to begin their life in the new school.





Approach





Bronfenbrenner Ecological Framework

Confident Thinkers • Adaptable Individuals • Passionate Leaders

Make a Difference • Be The Difference



Outcomes

Joy of learning

customised curriculum

Joy of quality relationship

- Peer interaction
- Teacher and student interaction

Joy of success in learning

Skills, Knowledge & Disposition







P1 Transition Programme (Orientation)

School Tour

frequented parts of the school

Activities to get to know each other

- teachers
- classmates

School expectations and routines

Eg. National Anthem and Classroom
and Recess routines





P1 Transition Programme

Executive Functioning Skills

- Organisation
- Impulse Control
- Self-Regulation
- Planning





First 4 days of School

Reporting Time					
	Thur (2 Jan)	Fri (3 Jan)	Mon (6 Jan)	Tues (7 Jan)	
P1	8.30am	8.30am	8.30am	8.30am	

Dismissal Time					
	Thur (2 Jan)	Fri (3 Jan)	Mon (6 Jan)	Tues (7 Jan)	
P1	1.00pm	1.00pm	1.00pm	1.00pm	



Entry & Dismissal on Day 1



No Parking
Available
in school.
Please park at
nearest HDB Car
park, if
necessary

Confident Thinkers • Adaptable Individuals • Passionate Leaders

Make a Difference • Be The Difference

Day 1 Important timing

P1 Parent Engagement

- 8.30am to 10.00am at the School Hall
- Important information will be shared

Recess

- 10.00 am
- Parents are allowed into the canteen

Dismissal

- Pick up your child at the respective gates at 1.00pm
- School bus and Student Care Centres (School based or External)



Dismissal Points

Gate A or Gate B for pick-up by 1.30pm

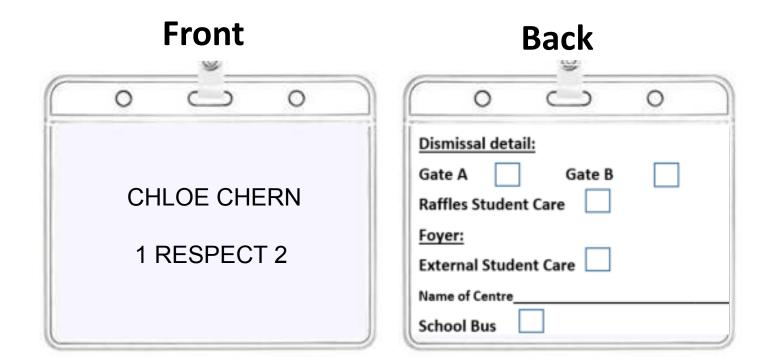
 Foyer: Students going home by school bus and attending external student care centres.

School buses will leave at 1.40pm daily.
 Do expect delays on the first few days.

In-house Student Care
 Students will assisted by the teachers for a month.



First Day of School: Lanyard



Primary 1 students must wear their lanyards for the first month of school



First Day of School: What to wear

P1 Transition Programme T-shirt



P1 students will **only** need to wear this T-Shirt on

- First day of school (2nd Jan)
- P1 Transition Graduation Day (7 February)
- Learning Journeys
- National Day
- Lower Primary Games Day



Things to Bring (Day 1 and 2)

- Pencil Case (Stationery)
- Set of Coloured Pencils
- A Storybook
- Snacks for snack break





What to Bring (Day 3 onwards)

Your child's form teacher will inform you on what books to bring after the third day of school.

Do label the books and pack your child's bag according to the schedule given.



Bags

For safety reasons, students are strongly discouraged from carrying trolley bags.

Carry bags up and down the staircase.

Help your child get organised





School Operation

• 8 January onwards:

All students should be in school by 7.20am

- Flag Raising: 7.30am
- Silent Reading:
- 7.05 am to 7.30am
- Mon to Wed English Books

	THE CIT CITIES OF
Primary 1	7
Primary 2	7
Primary 3	6
Primary 4	6
Primary 5	6
Primary 6	6

Thurs to Fri – Mother Tongue Story Books



School Operation

OFFICIAL SCHOOL HOURS FROM 8 JAN ONWARDS

Day	From	То
Monday to Friday	7.30am	1.30pm
	(Be in school by	
	7.20am)	
Recess	9.30am to 10.00am	
Snack Break	12.00am to 12.10am	



Recess

- 30 minutes at the canteen
- Buddy for first 3 days
- Prepare \$2 \$3 (coins or coins and dollar notes) per day
- Smart Buddy/ Cash payment
- Packed food from home
- Menu is posted in the school website
- Try out "recess time" at home!







Snack Break

- 10 minutes snack time in the classroom
- Prepare a simple dry snack eg. bread, biscuits, fruits
- No sugar drinks, milk and Milo





School Uniform

- All students will wear the uniform as shown.
- The T-shirt is to be tucked in.
- Wear only black canvas shoes with only black laces & plain white socks.







Personal Grooming




Confident Thinkers • Adaptable Individuals • Passionate Leaders

Make a Difference • Be The Difference



School Uniform: Name Tag

- Purchase from bookshop
- Collection during
 Transition Programme in class





Personal Grooming

- Boys should keep their hair short and neat.
 Fanciful haircuts are not allowed.
- Girls with long hair should tie it up neatly with black elastic bands or hairclips.
 Fanciful bands and hairclips are not allowed.
- Girls with earrings, only simple studs (gold, silver or black) are allowed.















School Safety

Environmental Safety

• A safe school enables a good quality of school experience

Road Safety

- Parents will be able to drive in and alight the students at the foyer when they send them to school in the morning.
- Parents will only be allowed to drive into the school to pick their children after the school buses have left. Approximate waiting time is about 20 minutes after school dismissal.



School Safety

General Safety

- All visitors (including parents) need to report to Security Post when entering the school.
- Upon entry into school, visitors are to proceed directly to the General Office. Visitors & parents are not permitted to go to the classrooms or other areas of the school.
- Parents who intend to meet teachers should make prior appointments.



School Safety

STUDENT SAFETY IS OUR TOP PRIORITY

• If parents need to bring the child home before dismissal time due to valid reasons (e.g. Child is unwell.), they will need to fill in the "Early Exit Form" at the General Office. Only authorised family members above 18, domestic helpers and legal guardian will be allowed to, in order to ensure child's safety.



Students' Absence

- Your child's absence from school must be supported with valid documents (e.g. Medical Certificates or Parents' Letter).
- It is to be produced the day following the absence. (Please note that it is our school policy to contact you if your child is absent to find out the reason for his/her absence.)
- Inform the Form Teacher in advance if your child will be absent from school for more than two days.




Communications

- iN-Touch
- School Website
- Parents Gateway
- Student's Handbook
- Email
- General Office







Preparing Your Child

Parent- Child Activity Book is readily available online:

10 TIPS FOR
PARENTS to help you
navigate your child's first year
in primary school.

Chat with your child
Boost their confidence
Practise various scenarios
Create something interesting
Thank others for their help
Pledge to do things together





Preparing your child

Family Values Card Game

Families for Life, in partnership with the Ministry of Education

- Designed for parent-child bonding and provide opportunities to discuss about family values as a family
- Families can learn how to play the game by scanning the QR code on the game box
- Parents are encouraged to make use of the conversation starters included in the rulebook to engage children in understanding and demonstrating the family values of love, care and concern, commitment and respect









Preparing Your Child



Keeping Children Healthy









Edition 1

Edition 2



Edition 3



Confident Thinkers • Adaptable Individuals • Passionate Leaders Make a Difference • Be The Difference

Class Allocation

- By the first week of school, we will provide all parents with the contact details of the temporary Form Teacher (through FT letter) & subject teachers (indicated in Student Handbook)
- The school will look again into the Class Dynamics and may make amendments, if necessary, within the month of January.



P1 Transition Graduation Day & Teacher – Parent Engagement

Friday, 7 February 2025 12.00pm to 1.30pm

- Snack time with Parents
- Graduation Performance
- Certificate Presentation
- Affirmation by Parents
- Teacher Parent Engagement
- Dismissal



Final Reminders

School Based Student Care Centre (Raffles SCC)

 Check the Parents Gateway, fill up all the necessary forms and submit them to the General Office

 Confirm the dismissal point for your child with the Form Teacher on the 1st day of school

Q&A



Feedback



https://go.gov.sg/25p1orientation

